solarpowerpanels.net.au

www.jinkosolar.com




Tiger LM 355-375 Watt

MONO PERC HALF CELL MODULE

Positive power tolerance of 0~+3%

Half Cell
Mono PERC 60 Cell



KEY FEATURES



9 Busbar Solar Cell

9 busbar solar cell adopts new technology to improve the efficiency of modules , offers a better aesthetic appearance, making it perfect for rooftop installation.



High Efficiency

Higher module conversion efficiency (up to 20.55%) benefit from half cell structure(low resistance characteristic).



PID Resistance

Excellent Anti-PID performance guarantee limited power degradation for mass production.



Low-light Performance

Advanced glass and cell surface textured design ensure excellent performance in low-light environment.



Severe Weather Resilience

Certified to withstand: wind load (2400 Pascal) and snow load (5400 Pascal).



CLEAN ENERGY COUNCII

Durability Against Extreme Environmental Conditions

High salt mist and ammonia resistance certified by TUV NORD.

LINEAR PERFORMANCE WARRANTY



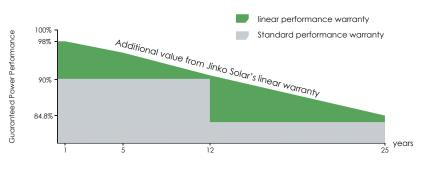
 IEC61215(2016), IEC61730(2016) certified product

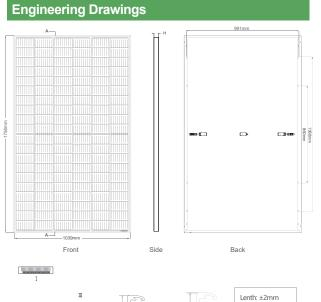
Nomenclature:

JKMxxxM-60/72HLM-(V)

| | | | _ |
|------|------|------|---------------|
| Code | Cell | Code | Certification |
| null | Full | null | 1000V |
| Н | Half | V | 1500V |

12 Year Product Warranty • 25 Year Linear Power Warranty 0.55% Annual Degradation Over 25 years





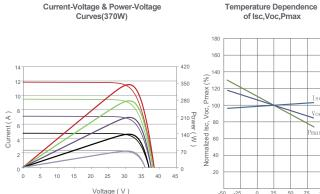
I Lenth: ±2mm Width: ±2mm Height: ±1mm Row Pitch: ±2mm Now Pitch: ±2mm

Packaging Configuration

(Two pallets = One stack) *For Standard Packing

35pcs/pallet, 70pcs/stack, 910pcs/40' HQ Container *(Standard Packing)

Electrical Performance & Temperature Dependence



Cell Temperature (C)

| Mechanical Characteristics | | | | | | |
|----------------------------|---|--|--|--|--|--|
| Cell Type | Mono PERC 166×166mm | | | | | |
| No.of cells | 120 (6×20) | | | | | |
| Dimensions | 1756×1039×30mm (69.07×40.97×1.18 inch) | | | | | |
| Weight | 21kg (46.3lbs) | | | | | |
| Front Glass | 3.2mm,Anti-Reflection Coating, High Transmission, Low Iron, Tempered Glass | | | | | |
| Frame | Anodized Aluminium Alloy | | | | | |
| Junction Box | IP67 Rated | | | | | |
| Output Cables | TUV 1×4.0mm ² (+): 290mm , (-): 145 mm or Customized Length | | | | | |

SPECIFICATIONS

| Module Type | | 5M-60HLM M-60HLM-V | | 0M-60HLM M-60HLM-V | | M-60HLM M-60HLM-V | | M-60HLM /-60HLM-V | | M-60HLM 1-60HLM-V |
|------------------------------------|--------|-----------------------|--------|-----------------------|--------|----------------------|--------|----------------------|--------|----------------------|
| | STC | NOCT | STC | NOCT | STC | NOCT | STC | NOCT | STC | NOCT |
| Maximum Power (Pmax) | 355Wp | 264Wp | 360Wp | 268Wp | 365Wp | 272Wp | 370Wp | 275Wp | 375Wp | 279Wp |
| Maximum Power Voltage (Vmp) | 33.81V | 30.75V | 34.00V | 31.14V | 34.18V | 31.36V | 34.36V | 31.57V | 34.53V | 31.70V |
| Maximum Power Current (Imp) | 10.50A | 8.59A | 10.59A | 8.60A | 10.68A | 8.66A | 10.77A | 8.72A | 10.86A | 8.80A |
| Open-circuit Voltage (Voc) | 40.39V | 38.04V | 40.58V | 38.22V | 40.76V | 38.39V | 40.94V | 38.56V | 41.12V | 38.73V |
| Short-circuit Current (Isc) | 11.23A | 9.07A | 11.32A | 9.14A | 11.41A | 9.22A | 11.50A | 9.29A | 11.59A | 9.36A |
| Module Efficiency STC (%) | 19.46% | | 19.73% | | 20.01% | | 20.28% | | 20.55% | |
| Operating Temperature(°C) | | | | | -40 |)°C~+85°C | | | | |
| Maximum system voltage | | | | | 1000/1 | 500VDC (IE | C) | | | |
| Maximum series fuse rating | | | | | | 20A | | | | |
| Power tolerance | | | | | | 0~+3% | | | | |
| Temperature coefficients of Pmax | | | | | -(|).35%/°C | | | | |
| Temperature coefficients of Voc | | | | | -(|).29%/°C | | | | |
| Temperature coefficients of Isc | | | | | 0. | .048%/°C | | | | |
| Nominal operating cell temperature | (NOCT) | | | | | 45±2°C | | | | |

* STC: 🌞 Irradiance 1000W/m² 🛛 🕼 Cell Temperature 25°C

NOCT: 🌺 Irradiance 800W/m² 🚺 Ambient Temperature 20°C 🧼 AM=1.5

AM=1.5

Wind Speed 1m/s

* Power measurement tolerance: ± 3%